

DENVER, COLORADO

JACKIE EURY

TECHNICAL REPORT IV.A

SHAWN GOOD

BUILDING | OVERVIEW

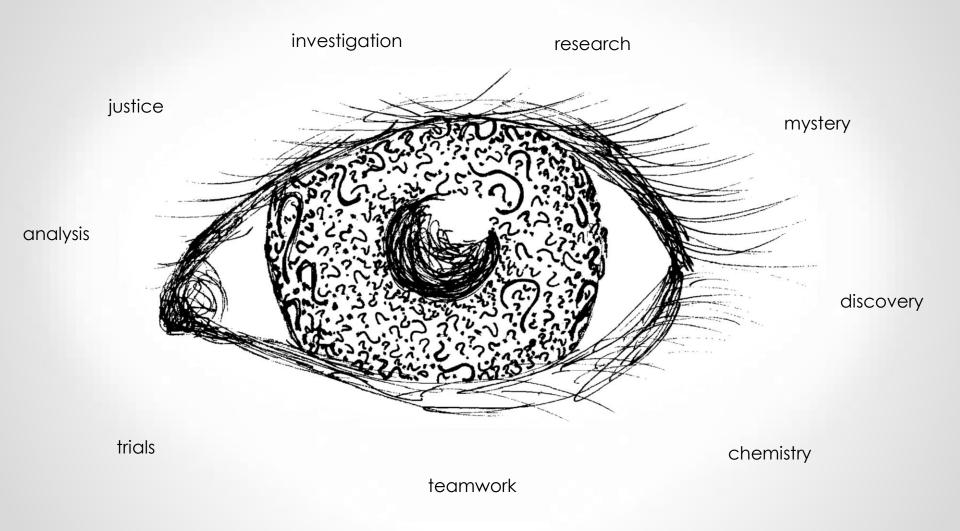
60,000 SF

3 stories + basement


crime laboratory that houses forensic research labs, offices, a lecture hall, and conference rooms



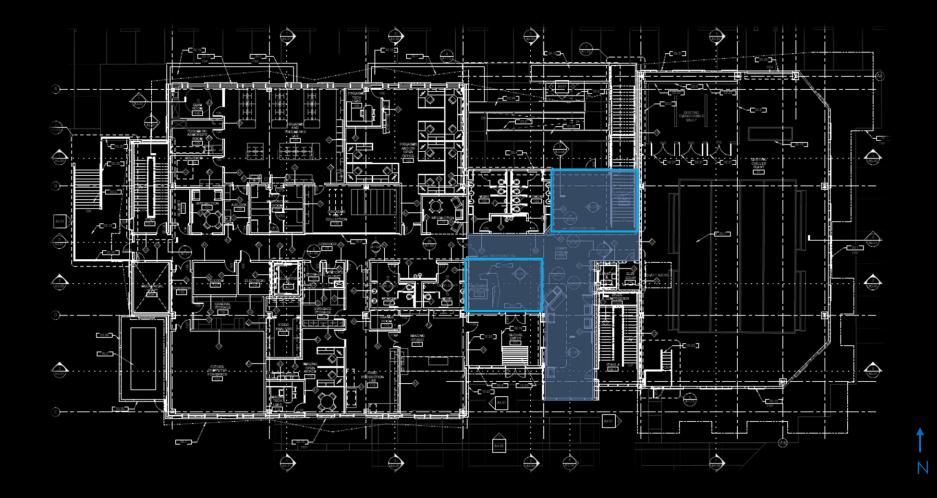
CONCEPT | PROCESS



CONCEPT | IDENTITY



LOBBY | LOCATION



5

LOBBY | DESIGN CONSIDERATIONS & CRITERIA

aesthetic appeal


primary entrance

3 different lighting designs

tasks | transition, lounge

Illuminance | $E_h = 150 \text{ lux } @ \text{ day}$ | $E_h = 50 \text{ lux } @ \text{ night}$

LPD | 1.10 W/SF






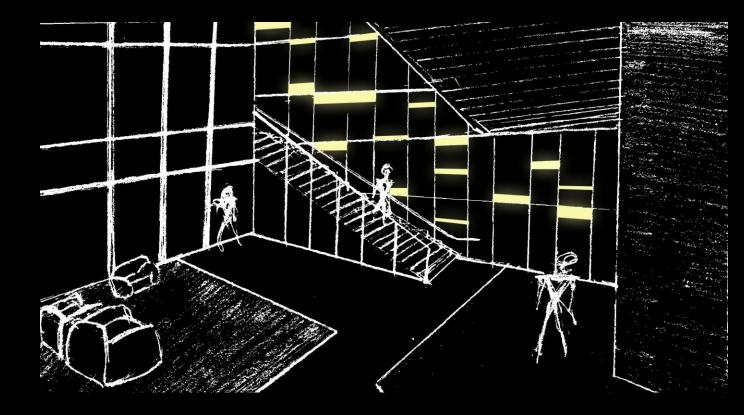
LOBBY | CONCEPT


DNA

		outer.							212			
		Conserved and a second	-	Sector Sector								-
—				 -	-		-	\equiv	-			-
				and the	Antonial Attended Attended		-				THE R	-
		Anteres a		udi.	a have be	- Chit		-				
_	-	-	and a		A STATE		-	No. of Concession, Name			172	
			white a		- Cond-			-		大学		
-	-	Alater Madee										-
50000 00000		-	- Sali			•			-		-	
SALES				ALC: N		1991 S.S.					a the	metal.



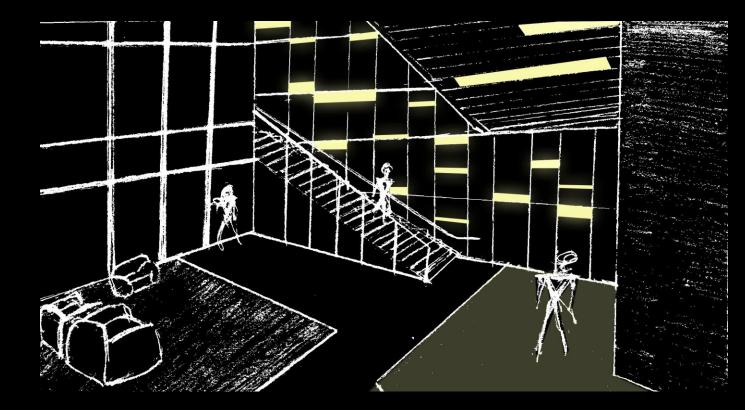










11


















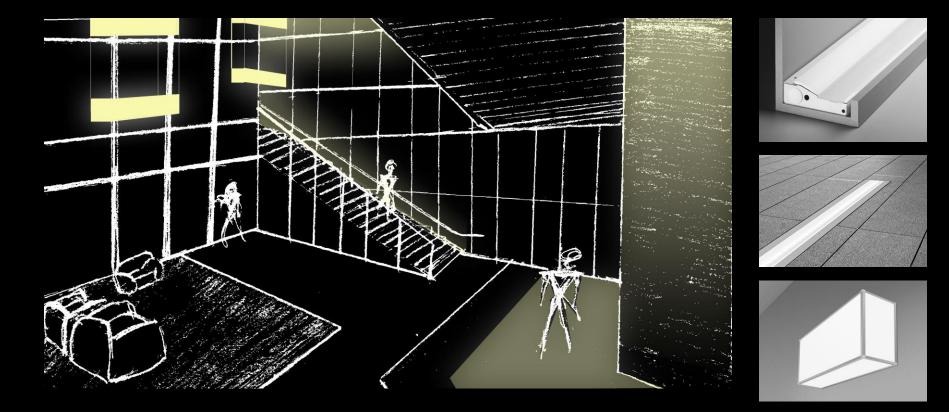

























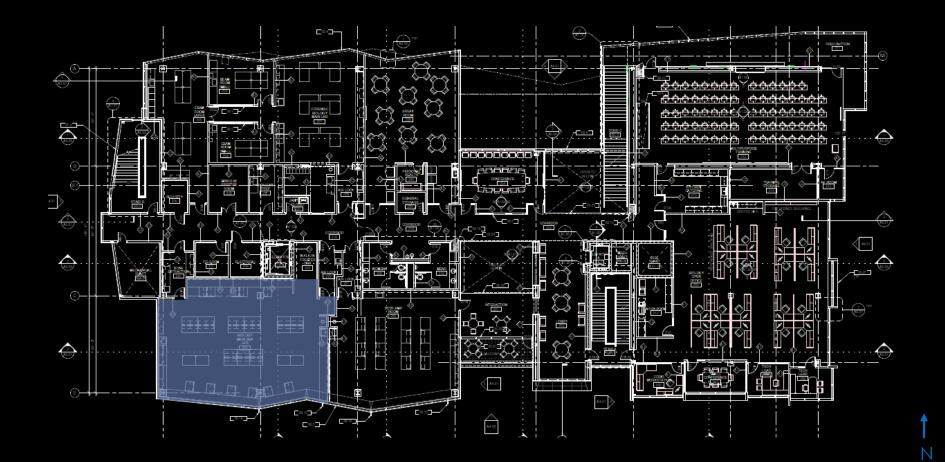








MAIN DNA LAB | LOCATION



MAIN DNA LAB | DESIGN CONSIDERATIONS & CRITERIA

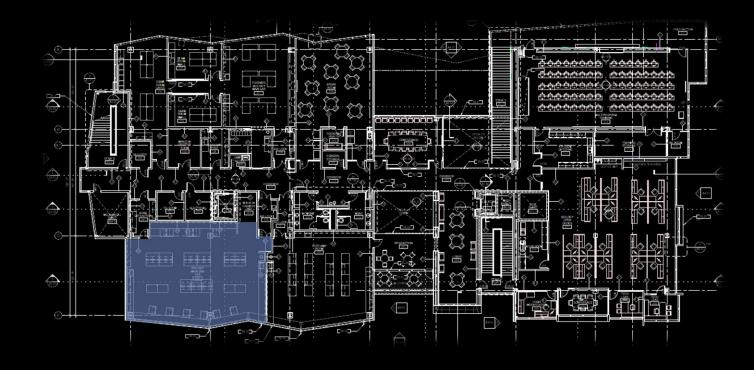
uniformity

lamp type

tasks | reading, writing, lab work

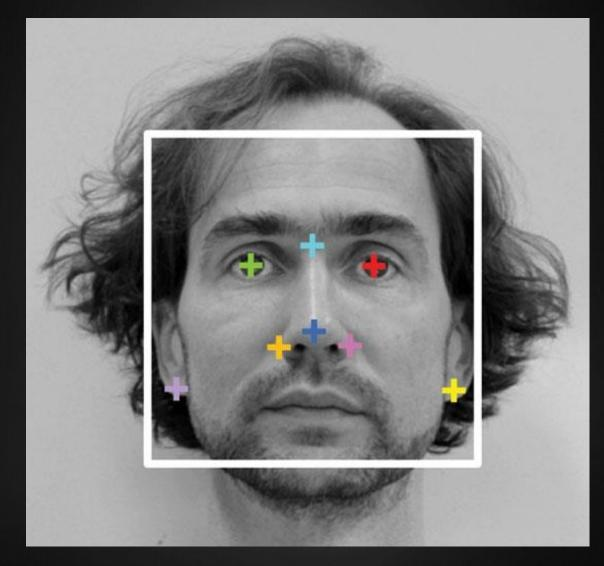
Illuminance | $E_h = 500 \text{ lux}$ | $E_v = 150 \text{ lux}$

LPD | 1.8 W/SF

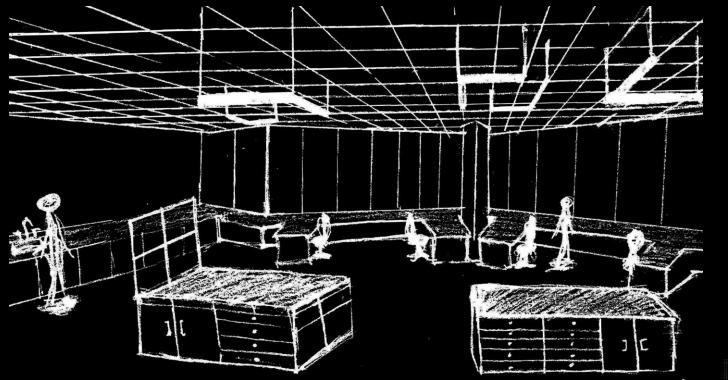


MAIN DNA LAB | CONCEPT

P R O F I L E

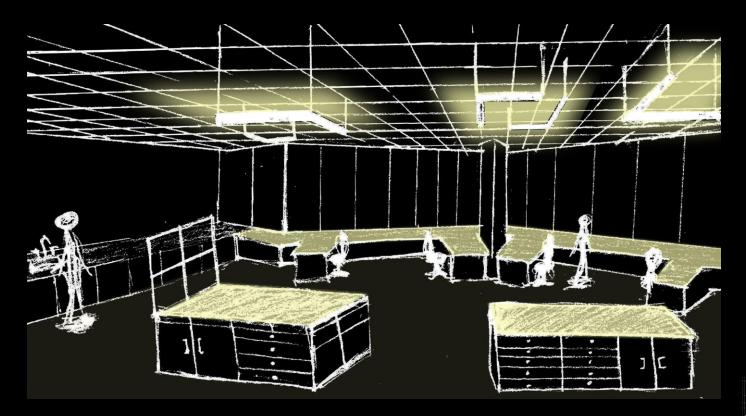


MAIN DNA LAB | SCHEMATIC





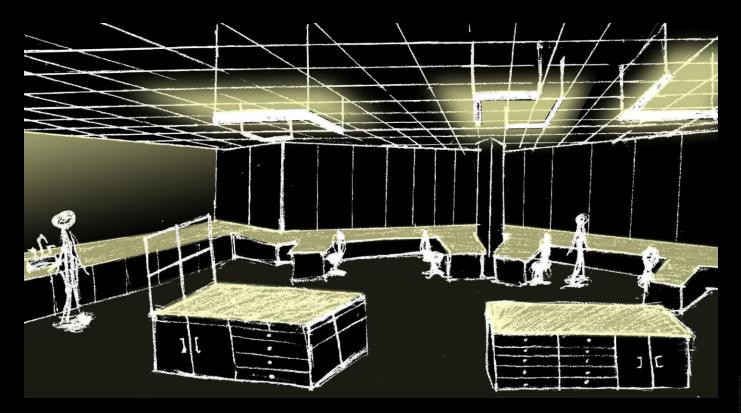
MAIN DNA LAB | SCHEMATIC







MAIN DNA LAB | SCHEMATIC

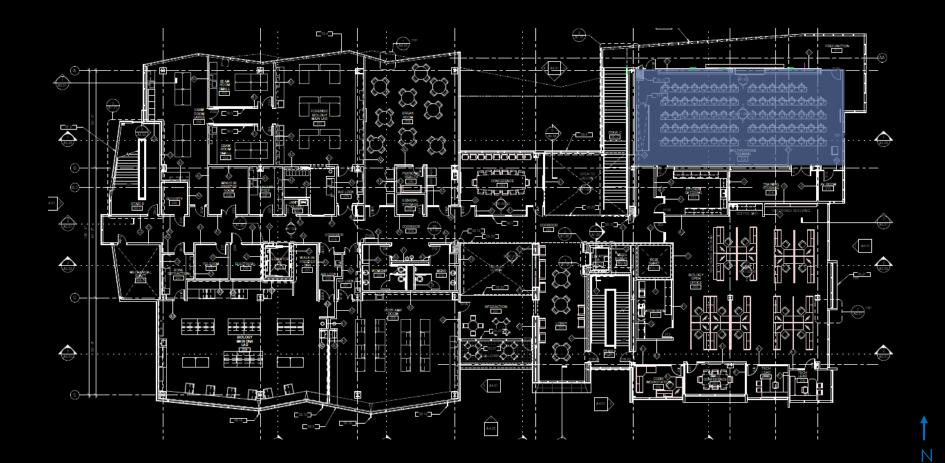






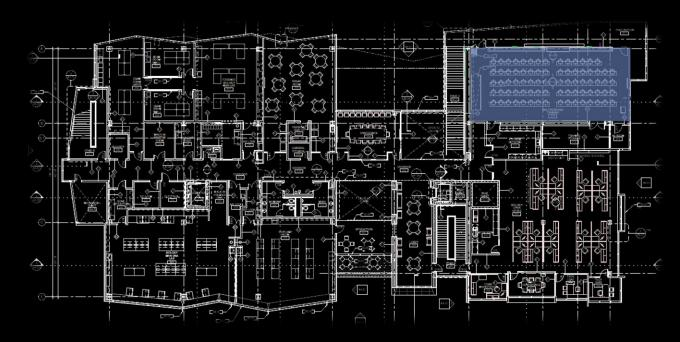


MULTIPURPOSE ROOM | LOCATION



MULTIPURPOSE ROOM | DESIGN CONSIDERATIONS & CRITERIA

lecture mode	Vs.	presentation mode
bright, uniform lighting		somber, darkly lit
tasks reading, writing		tasks A/V
Illuminance levels Eh = 300 lux Ev = 150 lux		Illuminance levels Eh = 50 lux Ev = 15 lux
LPD 1.4 W/SF		LPD 1.4 W/SF



MULTIPURPOSE ROOM | CONCEPT







S U S P E C 1

MULTIPURPOSE ROOM | SCHEMATIC | VICTIM





MULTIPURPOSE ROOM | SCHEMATIC | VICTIM





MULTIPURPOSE ROOM | SCHEMATIC | VICTIM









MULTIPURPOSE ROOM | SCHEMATIC | SUSPECT





MULTIPURPOSE ROOM | SCHEMATIC | SUSPECT





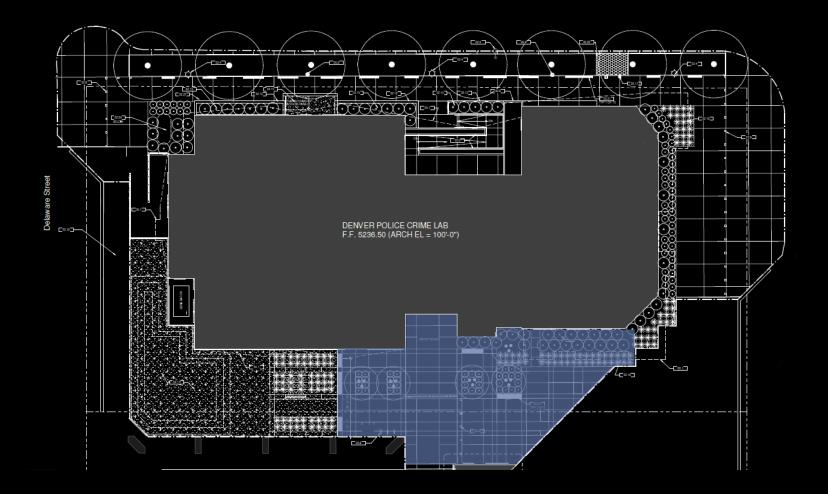


MULTIPURPOSE ROOM | SCHEMATIC | SUSPECT





SOUTH PLAZA | LOCATION



Ν

34

SOUTH PLAZA | DESIGN CONSIDERATIONS & CRITERIA

psychological impression | relaxation

safety

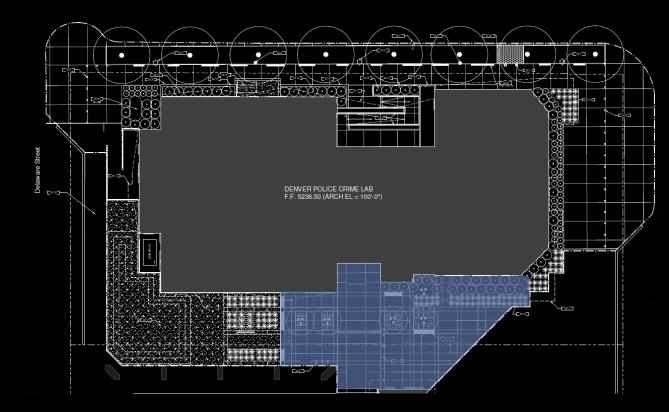
light trespass

power density

tasks | transition, lounge

Illuminance | $E_h = 6 lux$

LPD | 1,300 W base + 0.2 W/SF

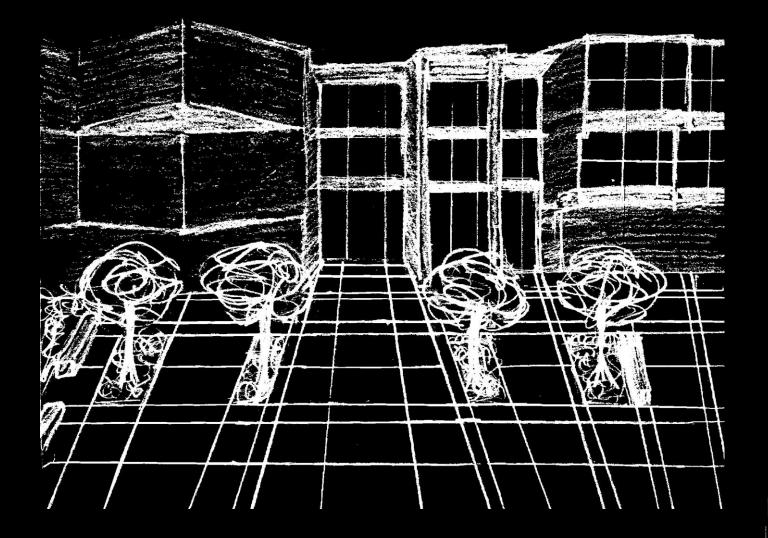


SOUTH PLAZA | CONCEPT

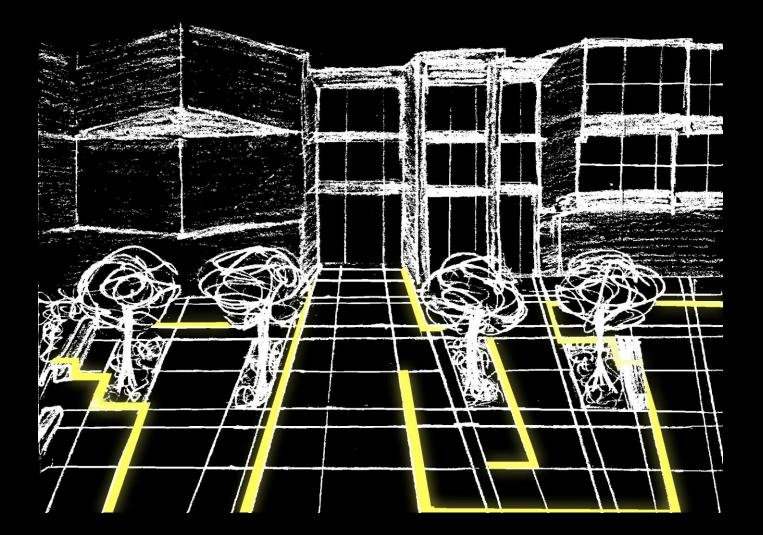
FINGERPRINT




SOUTH PLAZA | SCHEMATIC



SOUTH PLAZA | SCHEMATIC








38

TECHNICAL REPORT IV.A | CONCLUSION



SUPPORT | STAIR SECTION

